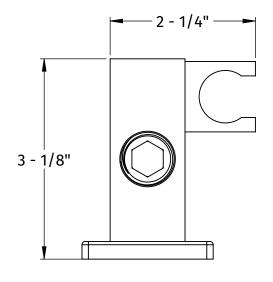
# **MT51S**

# SQUARE WATERWAY ELBOW WITH ADJUSTABLE HANDSHOWER HOLDER

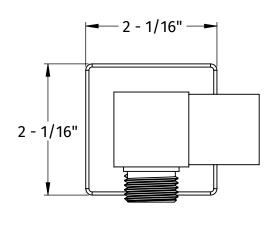
## **SPECIFICATION SHEET**

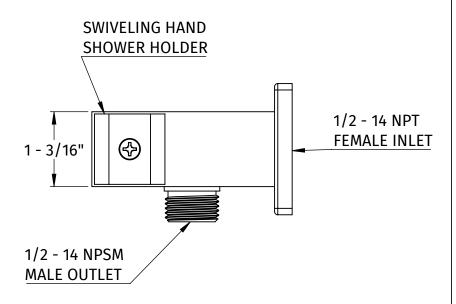






- SOLID BRASS CONSTRUCTION
- SQUARE ESCUTCHEON INCLUDED
- HAND SHOWER HOLDER SWIVELS FOR CONVENIENCE
- 1/2 14 NPT FEMALE INLET
- 1/2 14 NPSM MALE OUTLET





### WARRANTY

FOR WARRANTY INFO PLEASE VISIT WWW.MOUNTAINPLUMBING.COM/PAGE/RESOURCES/WARRANTY

### **FINISH CARE & MAINTENANCE**

NEVER USE ANY HARSH ALKALI, ACID BASED DETERGENTS OR CLEANERS SUCH AS SOFT SCRUB®, SCRUBBING BUBBLES® OR COMET® TO CLEAN. DO NOT USE BRILLO® OR SCOTCH BRITE® PADS. THESE WILL ALL HARM THE FINISH. TO CLEAN, USE ONLY A DAMP SOFT CLOTH AND WIPE GENTLY. STANDARD WINDEX® CAN ALSO BE USED SPARINGLY. IT IS NOT NECESSARY TO WIPE HARD TO REMOVE SPOTS. TO MAINTAIN THE FINISH, WIPE WITH A SOFT DRY CLOTH AFTER USE. AN OCCASIONAL COAT OF PURE CARNAUBA WAX WITHOUT CLEANERS WILL HELP PORTECT THE FINISH.